


Vishay High Power Products

Schottky Rectifier, 8 A



PRODUCT SUMMARY				
I _{F(AV)}	8 A			
V _R	80/100 V			

FEATURES

- 175 °C T_J operation
- Low forward voltage drop
- High frequency operation



RoHS*

- High purity, high temperature epoxy encapsulation for enhanced mechanical strength and moisture resistance
- Guard ring for enhanced ruggedness and long term reliability
- Lead (Pb)-free ("PbF" suffix)
- Designed and qualified for industrial level

DESCRIPTION

The 8TQ Schottky rectifier series has been optimized for low reverse leakage at high temperature. The proprietary barrier technology allows for reliable operation up to 175 °C junction temperature. Typical applications are in switching power supplies, converters, freewheeling diodes, and reverse battery protection.

MAJOR RATINGS AND CHARACTERISTICS				
SYMBOL	CHARACTERISTICS	VALUES	UNITS	
I _{F(AV)}	Rectangular waveform	8	Α	
V _{RRM}	Range	80/100	V	
I _{FSM}	$t_p = 5 \mu s sine$	850	Α	
V _F	8 Apk, T _J = 125 °C	0.58	V	
TJ	Range	- 55 to 175	°C	

VOLTAGE RATINGS				
PARAMETER	SYMBOL	8TQ080GSPbF	8TQ100GSPbF	UNITS
Maximum DC reverse voltage	V_{R}	80	100	V
Maximum working peak reverse voltage	V_{RWM}	80	100	V

ABSOLUTE MAXIMUM RATINGS					
PARAMETER	SYMBOL	TEST CONDITIONS		VALUES	UNITS
Maximum average forward current See fig. 5	I _{F(AV)}	50 % duty cycle at T _C = 157 °C, rectangular waveform		8	А
Maximum peak one cycle non-repetitive surge current		5 μs sine or 3 μs rect. pulse	Following any rated load condition and with	850	А
non-repetitive surge current I _{FSM} See fig. 7	10 ms sine or 6 ms rect. pulse	rated V _{RRM} applied	230		
Non-repetitive avalanche energy	E _{AS}	T _J = 25 °C, I _{AS} = 0.5 A, L = 60 mH		7.50	mJ
Repetitive avalanche current	I _{AR}	Current decaying linearly to zero in 1 μ s Frequency limited by T_J maximum $V_A = 1.5 \times V_R$ typical		0.5	Α

^{*} Pb containing terminations are not RoHS compliant, exemptions may apply

8TQ...GSPbF

Vishay High Power Products Schottky Rectifier, 8 A



ELECTRICAL SPECIFICATIONS					
PARAMETER	SYMBOL	TEST CONDITIONS		VALUES	UNITS
Maximum forward voltage drop See fig. 1	V _{FM} ⁽¹⁾	8 A	T _J = 25 °C	0.72	V
		16 A		0.88	
		8 A	T _J = 125 °C	0.58	
		16 A		0.69	
Maximum reverse leakage current	I _{RM} ⁽¹⁾	T _J = 25 °C	V _R = Rated V _R	0.28	mA
See fig. 2		T _J = 125 °C		7	IIIA
Maximum junction capacitance	C _T	$V_R = 5 V_{DC}$ (test signal range 100 kHz to 1 MHz) 25 °C		500	pF
Typical series inductance	L _S	Measured lead to lead 5 mm from package body		8.0	nH
Maximum voltage rate of change	dV/dt	Rated V _R		10 000	V/µs

Note

 $^{^{(1)}\,}$ Pulse width < 300 $\mu s,$ duty cycle < 2 %

THERMAL - MECHANICAL SPECIFICATIONS					
PARAMETER		SYMBOL	TEST CONDITIONS	VALUES	UNITS
Maximum junction and storage temperature range	e	T _J , T _{Stg}		- 55 to 175	°C
Maximum thermal resistar junction to case	ice,	R _{thJC}	DC operation See fig. 4	2	°C/W
Typical thermal resistance case to heatsink	,	R _{thCS}	Mounting surface, smooth and greased	0.50	C/VV
Approximate weight				2	g
				0.07	OZ.
Mounting torque —	minimum			6 (5)	kgf · cm
	maximum			12 (10)	(lbf · in)
Marking device			Case style D ² PAK	8TQ1	00GS

Document Number: 94264 Revision: 17-Apr-08



Schottky Rectifier, 8 A Vishay High Power Products

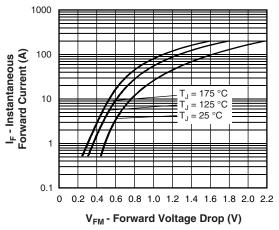


Fig. 1 - Maximum Forward Voltage Drop Characteristics

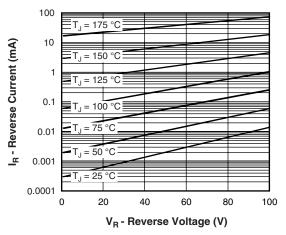


Fig. 2 - Typical Values of Reverse Current vs. Reverse Voltage

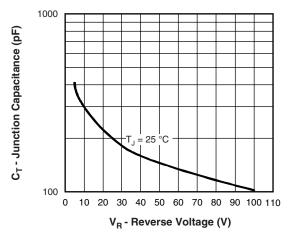


Fig. 3 - Typical Junction Capacitance vs. Reverse Voltage

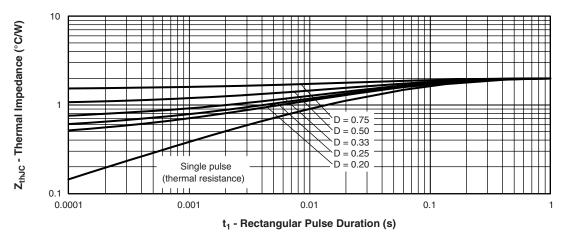
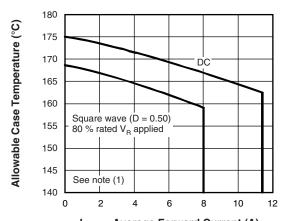


Fig. 4 - Maximum Thermal Impedance Z_{thJC} Characteristics

Vishay High Power Products

Schottky Rectifier, 8 A





I_{F(AV)} - Average Forward Current (A)

Fig. 5 - Maximum Allowable Case Temperature vs.
Average Forward Current

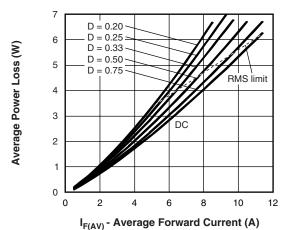


Fig. 6 - Forward Power Loss Characteristics

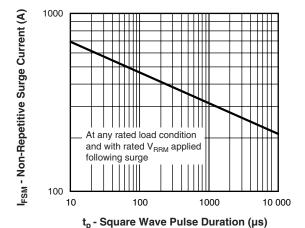


Fig. 7 - Maximum Non-Repetitive Surge Current

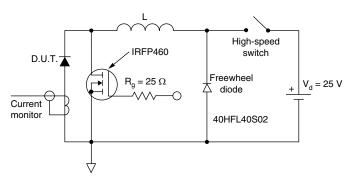


Fig. 8 - Unclamped Inductive Test Circuit

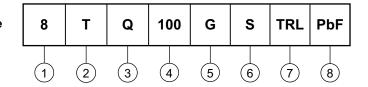
Note



Schottky Rectifier, 8 A Vishay High Power Products

ORDERING INFORMATION TABLE

Device code



Current rating (8 = 8 A)

2 - T = TO-220

O = Schottky "Q" series

080 = 80 V 100 = 100 V

5 - G = Schottky generation

6 - S = D²PAK

7 - • None = Tube (50 pieces)

• TRL = Tape and reel (left oriented)

• TRR = Tape and reel (right oriented)

8 - • None = Standard production

• PbF = Lead (Pb)-free

LINKS TO RELATED DOCUMENTS			
Dimensions http://www.vishay.com/doc?95046			
Part marking information	http://www.vishay.com/doc?95058		
Packaging information	http://www.vishay.com/doc?95032		
SPICE model	http://www.vishay.com/doc?95291		

Document Number: 94264 Revision: 17-Apr-08



Vishay

Disclaimer

All product specifications and data are subject to change without notice.

Vishay Intertechnology, Inc., its affiliates, agents, and employees, and all persons acting on its or their behalf (collectively, "Vishay"), disclaim any and all liability for any errors, inaccuracies or incompleteness contained herein or in any other disclosure relating to any product.

Vishay disclaims any and all liability arising out of the use or application of any product described herein or of any information provided herein to the maximum extent permitted by law. The product specifications do not expand or otherwise modify Vishay's terms and conditions of purchase, including but not limited to the warranty expressed therein, which apply to these products.

No license, express or implied, by estoppel or otherwise, to any intellectual property rights is granted by this document or by any conduct of Vishay.

The products shown herein are not designed for use in medical, life-saving, or life-sustaining applications unless otherwise expressly indicated. Customers using or selling Vishay products not expressly indicated for use in such applications do so entirely at their own risk and agree to fully indemnify Vishay for any damages arising or resulting from such use or sale. Please contact authorized Vishay personnel to obtain written terms and conditions regarding products designed for such applications.

Product names and markings noted herein may be trademarks of their respective owners.

Revision: 18-Jul-08

Document Number: 91000 www.vishay.com